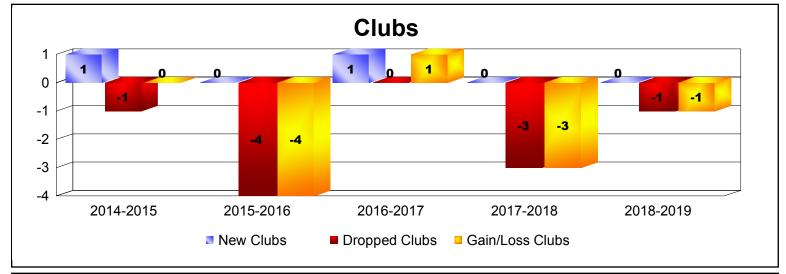
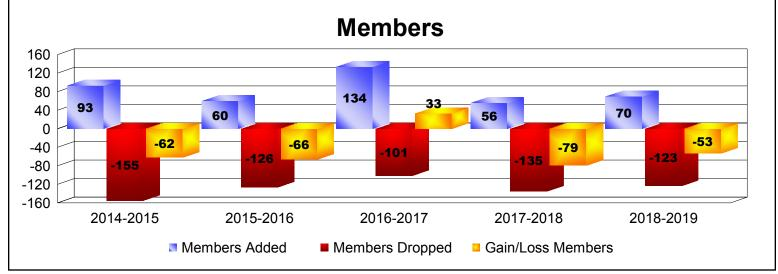
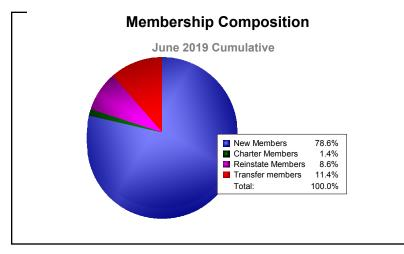
District 22 A

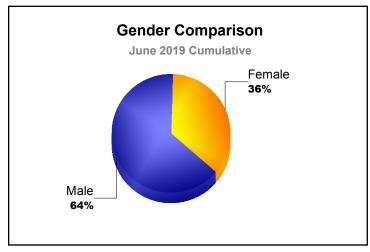
As of June 2019 Cumulative

Year	New Clubs	Dropped Clubs	Gain/ Loss Clubs	New Members	Charter Members	Reinstate Members	Transfer Members	Total Member Added	Total Members Dropped	Gain/ Loss Members
2014-2015	1	-1	0	55	20	3	15	93	-155	-62
2015-2016	0	-4	-4	47	2	2	9	60	-126	-66
2016-2017	1	0	1	62	62	4	6	134	-101	33
2017-2018	0	-3	-3	50	0	3	3	56	-135	-79
2018-2019	0	-1	-1	55	1	6	8	70	-123	-53
Average	0	-2	-1	54	17	4	8	83	-128	-45









MBR0065 Page 1 of 1 10/3/2019 3:11:23PM